Light is OSRAM



OT FIT 200/220-240/24 P

Benefits

Small housing design for mounting on the cove or into linear luminaires Versatile scope of application due to output power range of up to 200W UV resistant Salt mist resistant

Applications

In areas as hotels, luminous Signage, cruises ship, Public squares and architecture lighting Suitable for indoor and outdoor SELV installations

Approvals

















L	217 mm		
L1	203 mm		
В	53 mm		
Н	31.5 mm		

In preparation, if not already printed on product label

Product Features

- Suitable for Class I/II luminaire
- SELV, Vout:24.2V
- Wide ta range -40 °C ... +50 °C
- Driver with output power range of up to 200 W
- High efficiency up to 93 %
- **Smart Power Supply**
- THD<5% at full load
- High IP protection (IP66 & IP67)

- High surge protection: up to 4 kV (L-N) / 6 kV (L/N-PE)
- Mains voltage: 220 - 240 V_{AC}
- Overload protection
- Over temperature protection
- Short circuit protection
- 50'000 h lifetime at t_c 80°C.
- 5 years guarantee*

^{*10%} cumulated failure

Electrical specification

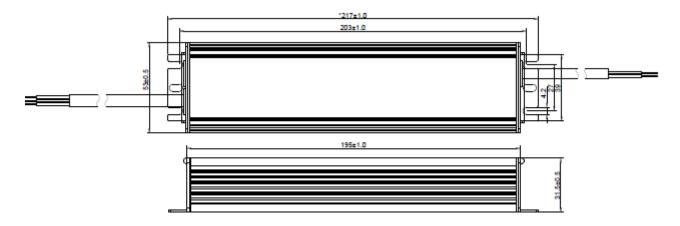
	Item	Value	Unit	Remarks
	Nominal voltage	220 – 240	V	
	Mains frequency	50 / 60	Hz	
	Input voltage AC	198-264	V	
	Nominal current	<1	А	Full load, 230 Vac, 50 Hz / 60Hz
	Total Harmonic Distortion (THD)	<5	%	Full load, 230 Vac, 50 Hz / 60 Hz
	Power factor λ	0,95		Typical, Full load, 230 Vac, 50 Hz / 60 Hz,
	ECG Efficiency	93	%	Typical, Full load, 230Vac, 50Hz,
	Power loss in no load condition	<1	W	230Vac, 50Hz
Input	Protection class	1		
<u>n</u>	Suitable for fixtures with prot. Class	1711		
	Inrush current	55	А	At Full Load ,240VAC,Cold Start Duration=600uS 50%lpk—50%lpk
	Max. ECG no. on circuit breaker 10 A (B)	4		
	Max. ECG no. on circuit breaker 16 A (B)	6		
	Max. ECG no. on circuit breaker 25 A (B)	10		
	Max. ECG no. on circuit breaker 10 A (C)	6		
	Max. ECG no. on circuit breaker 16 A (C)	10		
	Max. ECG no. on circuit breaker 25 A (C)	18		
	Nominal output voltage	24,2	V	
	Voltage accuracy	+/- 3	%	
	Voltage ripple	<2	%	Vpk-pk at 100 Hz; Full load
ut	Nominal output power	200	W	
Output	Device power loss	15	W	
0	Maximum power	200	W	
	Capacitive load	20	uF/A	Linear modules allowed
	Galvanic isolation	SELV		
	U-OUT (working voltage)	<25.5	V	
	Ambient temperature range	-40+50 +50+70	°C	Fullload, Tc not exceeded Load derating, Tc not exceeded, Refer to derating curve
	Max. temperature at tc test point	90	°C	Measured on t _c point indicated of the prod label, t _a not exceeded
	Storage temperature range	-40+85	°C	, =
	Permitted rel. humidity during operation	5 85	%	Not condensing
ıtal	Surge capability (L/N)	4	kV	L/N acc to. EN 61547
Environmental	Surge capability (L-N/PE)	6	kV	L-N/PE acc to. EN 61547
ron	Environmental rating	Outdoor		
≣nvi	IP protection class	IP 66 & IP 67		
ш	Mains switching cycles	> 100'000	cycles	At Ta=25℃
	Expected ECG lifetime	50'000	h	$t_c = 80^{\circ}C(TBD) - 0.2\% / 1'000 \text{ h failure rate}$
	No-load proof	Yes		
	Overheating protection	Yes		Auto recovery
	Overload protection	Yes		Auto recovery
	Short-circuit protection	Yes		Auto recovery
Ē	Height	31.5	mm	
Dimension	Length	240	mm	Include mounting hanger
mer	Width	53	mm	, , ,
Dİ	Casing material	Metal		

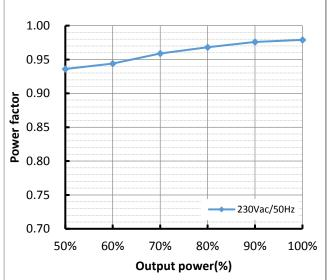
	Mounting hole spacing, length	203	mm	
	Net weight	690	g	
	Colour L and N	Blue / Brown/		
		Yellow and Green		
Input	Cable cross selection	1,0	mm ²	H05RN-F/3x1.0 mm ²
드	Wire preparation length	60	mm	
	Wire peeling length	10	mm	
	Lead length	300	mm	
	Colour + and -	Red / Black		
Ħ	Cable cross selection	1,0	mm ²	H05RN-F/2x1.0 mm ²
Output	Wire preparation length	60	mm	
0	Wire peeling length	10	mm	
	Lead length	300	mm	

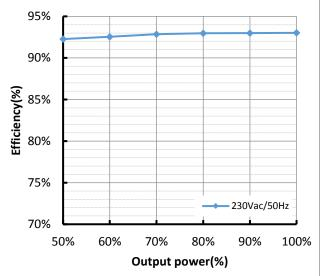
Protection

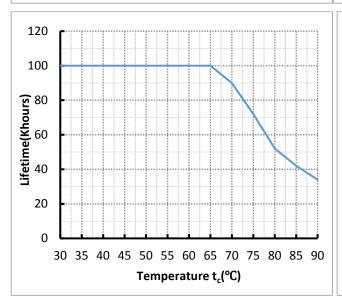
Over temperature, Overload, Short-circuit, open-circuit, Reversible.

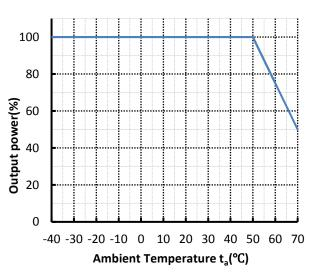
Dimension:

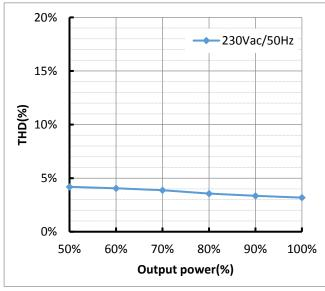






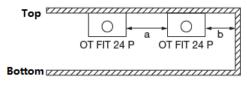






Remarks

- Output short circuit protection: auto reversible when fault removed
- Output overload protection: auto reversible when fault removed
- Over temperature protection: auto reversible when fault removed
- No load operation: do not put switch between ECG and load for energy saving
- Use waterproof connectors (IP66&IP67) for the connection between driver and main, driver and LED module
- Load cable length: 3m verified with EMI pass. Recommendation of max cable length 10m
 EMI may be interfered by on site installation condition with longer cable. For longer cable (>10m), cable with larger cross sectional area is needed to cover voltage drop
- Replace the cable of driver will damage the driver
- Temperature on t_c point must not be exceeded t_c max. Derating for LED load is necessary if t_a higher than 50° C.
- Keep enough distance from the ceiling corner or other drivers to avoid overheat. The driver is not allowed
 to cover by flammable materials. At critical condition showed by below picture (Full load, t_a=50°C, driver on
 the corner of ceiling), refer to below distance. At normal installation, distance can be shorter but
 temperature at t_c point must within t_c max.



a: ≥5cm; b: ≥ 10cm;

For detail application note, please refer to User instruction.

Standards

Ordering information

EN 61347-1

EN 61347-2-13

EN 55015

EN 61547

EN 61000-3-2

EN 61000-3-3

EN 60598-1

EN 62384

Product name	EAN 10	EAN 40	Pieces / Box
OT FIT 200/220-240/24 P	4062172085649	4062172085656	15

OSRAM GmbH

Head Office:

Marcel-Breuer-Strasse 6 80807 Munich, Germany Phone +49 89 6213-0 www.osram.com

Edition: Nov 2019

Ver: 2.0

Status: Final

Page 5/5

